
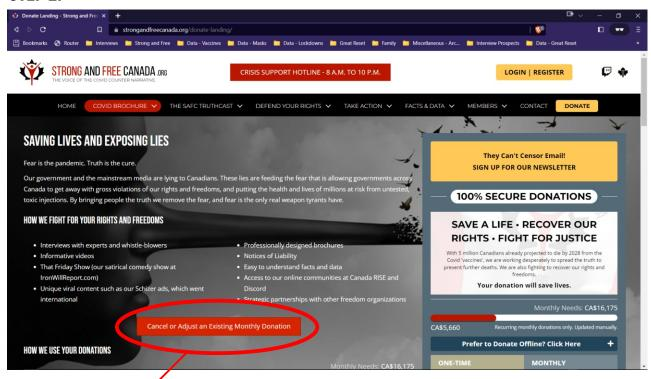
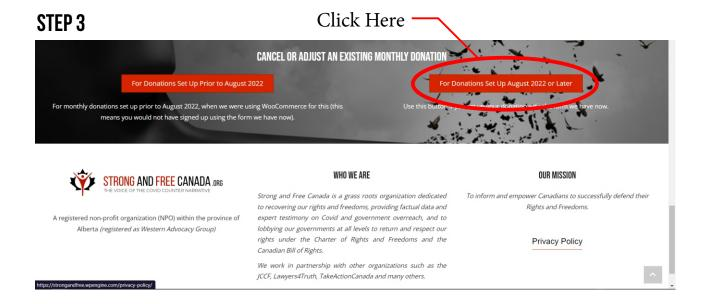
INSTRUCTIONS FOR ADJUSTING OR CANCELLING YOUR RECURRING DONATION



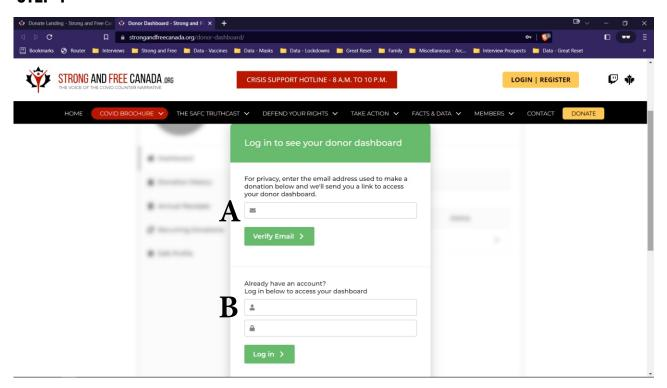
STEP 2:



Click Here — (page will automatically scroll down)



STEP 4



Unless you are already logged in, you will see this form.

- A) If you have never logged in before enter your email in the top field. You will receive an email like the one on the next page.
- B) If you have previously logged in, simply log in again.

STEP 5

This is the email you should receive. If it does not arrive within 2 minutes, please check your spam folder.

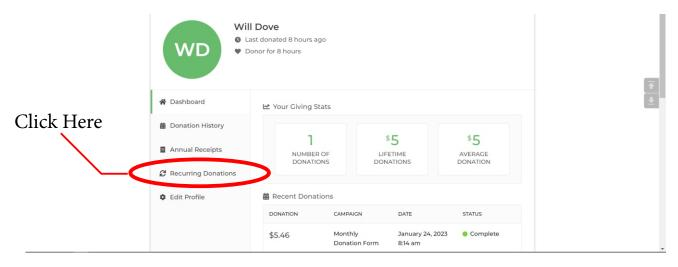


Defending the Rights and Freedoms of All Canadians Against Covid Tyranny.



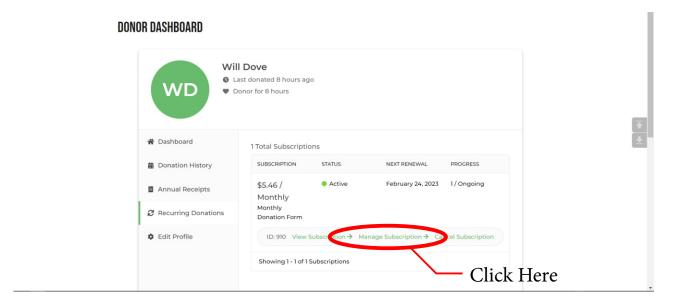
STEP 6

A browser tab will open and you will be automatically logged in to your account. Click on 'Recurring Donations'.



STEP 7

To change your subscription amount, or update your credit card info, click on 'Manage Subscription'. To cancel your donation, Click on 'Cancel Subscription'.



FINAL STEP

Use the form to adjust your subscription amount or update your credit card info.

